

# 2018 Energy Efficiency Jobs in America & Faces of EE

Pat Stanton, Director of Policy NASEO Annual Meeting September 26, 2018



# **ENERGY EFFICIENCY JOBS IN AMERICA**

2.25 MILLION AMERICANS WORK IN ENERGY EFFICIENCY



SEPTEMBER 2018

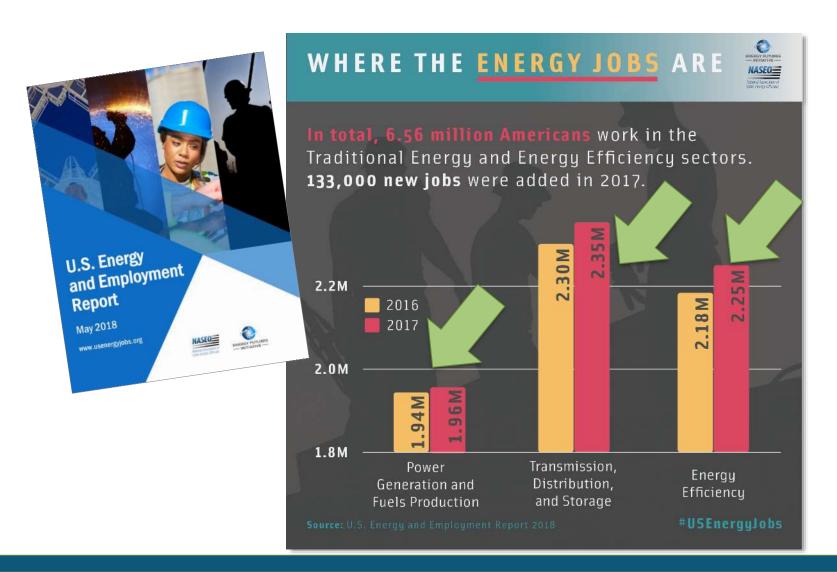




#EEJOBSINAMERICA



# 2018 USEER US Energy and Employment Report



## **2018 USEER**

### Value Chain

- Research & Development
- Manufacturing
- Sales and Distribution
- Design and Installation
- Operations and Maintenance
- Measurement and Verification

# Product & Services Sectors

- Building Materials
- ENERGY STAR Appliances and equipment
- Efficient Lighting
- Engineering, Architecture, Financing and Design
- Construction
- Energy Management Services
- Evaluation, Measurement
   & Verification (EM&V)



# Wow! 2.25 million EE jobs-

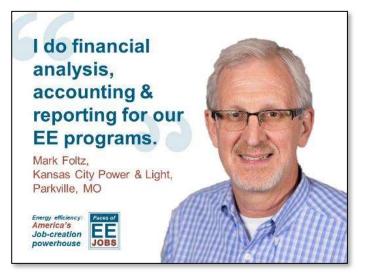


That's lot of jobs!

But wait . . .
What <u>are</u> "EE jobs?"



# Telling the EE jobs story can be difficult.







Real people make a story more real.

# EE industry = a distributed, diverse, difficult to describe workforce.







# Helping You Tell the EE Jobs Story

- Short
- Concise
- Visual
- Anchored to solid and robust research





#### ENERGY EFFICIENCY JOBS IN AMERICA<sup>1</sup>

#### 2.25 MILLION AMERICANS WORK IN ENERGY EFFICIENCY

**†** † † † † †

11%

of energy efficiency jobs held by veterans, greater than the national average of veterans in the workforce (6%)

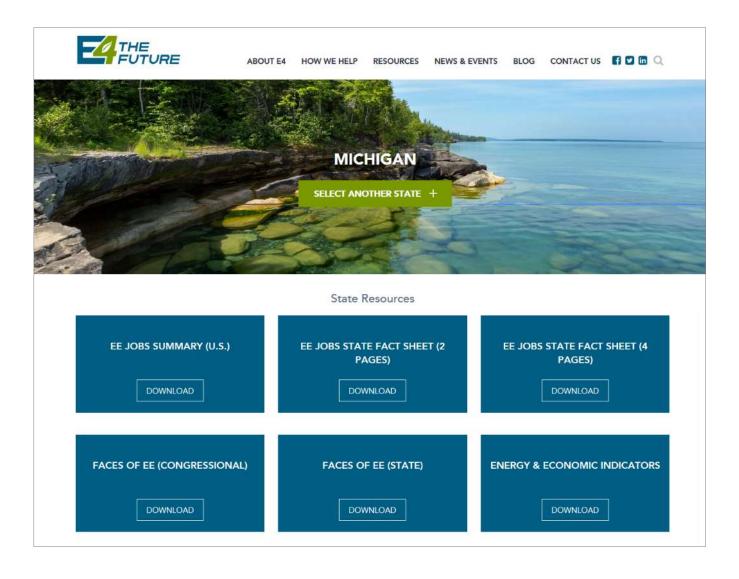
More than 1 ( US construction 50% or more of Energy Effic

# EE JOBS ACROSS THE COUNTRY

- // These jobs are local. 99.7% of U.S. counties have energy efficiency jobs.
- // Energy efficiency now employs workers in more than **3,000** of America's **3,007** counties
- // More than **300,000** Americans living in rural areas work in energy efficiency

manufacturing jobs in energy efficiency, an increase of nearly 10% in 2017 alone

# State Resources E4TheFuture.org



#### **MICHIGAN**

#### Energy Efficiency Jobs in America



#### What are EE Jobs?

Delivery of goods and services that lower energy use by improving technologies, appliances, buildings, and energy systems.

#### Jobs by Sector



■ ENERGY STAR Appliances & Efficient Lighting

■HVAC\*

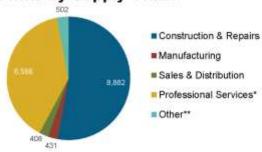
Building Materials & Insulation

Other\*\*

"Needing, Vertilation, Air Carrillioning of higher from dandord efficiency/renewable heating 5 cooling.
"Other such air energy auctio, business of tradeous and reflecte between

#### Firms by Supply Chain





Professional services includes fremovincounting, exhibitors, engineering FeED, etc. "Other such as matteriation, and business and norganist organizations."

In Michigan, EE Jobs Comprise:

16% of All Construction Jobs

20% of All Energy Sector Jobs

11% of Michigan residents employed in EE are Veterans

Presented by:



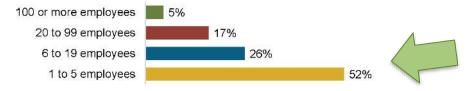


Energy Efficiency Jobs in America Michigan



#### 16,810 Energy Efficiency Businesses

#### Firm Size



#### Where are EE Jobs?

Congressional		Metropolitan Areas			
District	Jobs	Area	Jobs		
1	8,432	Ann Arbor	3,307		
2	9,003	Battle Creek	1,007		
3	4,354	Bay City	658		
4	6,406	Detroit-Warren-Livonia	36,520		
5	3,912	Flint	2,579		
6	5,806	Grand Rapids-Wyoming	7,252		
7	8,294	Holland-Grand Haven	2,454		
8	5,403	Jackson	1,101		
9	10,054	Kalamazoo-Portage	2,755		
10	5,236	Lansing-East Lansing	3,597		
11	6,136	Manroe	925		
12	3,740	Muskegon-Norton Shores	1,114		
13	3,884	Niles-Benton Harbor	1,852		
14	3,392	Saginaw-Saginaw Township North	1,724		
		South Bend-Mishawaka	291		
		Rural	16,916		



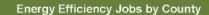


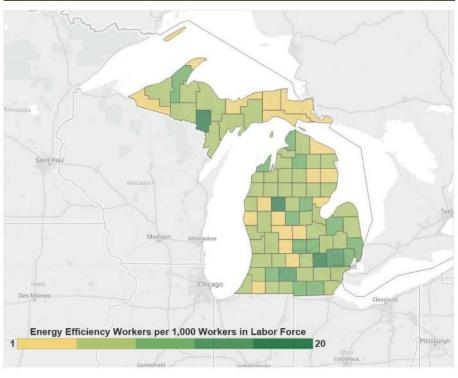


State Upper House							
District	Jobs	District	Jobs	District	Jobs	District	Jobs
1	3,319	11	5,489	21	2,620	31	2,139
2	618	12	4,376	22	2,164	32	1,245
3	1,885	13	2,953	23	2,745	33	1,746
4	327	14	1,950	24	1,047	34	1,427
5	670	15	2,125	25	2,241	35	3,123
6	1,235	16	2,244	26	3,834	36	1,769
7	2,684	17	1,948	27	1,215	37	2,436
8	3,665	18	2,593	28	4,063	38	2,571
9	1,769	19	2,544	29	412		
10	1,277	20	2,191	30	1,390		

State Lower House							
District	Jobs	District	Jobs	District	Jobs	District	Jobs
1	597	35	2,265	69	53	103	986
2	293	36	576	70	786	104	492
3	503	37	1,728	71	241	105	1,404
4	649	38	1,916	72	2,290	106	1,037
- 5	785	39	387	73	2,543	107	655
6	921	40	1,413	74	1,398	108	964
7	94	41	1,288	75	377	109	767
8	534	42	1,403	76	- 2	110	850
9	188	43	555	77	115	103	986
10	-	44	387	78	577	104	492
11	1,183	45	450	79	450	105	1,404
12	1,162	46	471	80	1,303	106	1,037
13	766	47	922	81	995	107	655
14	482	48	586	82	576	108	964
15	94	49	105	83	482	109	767
16		50	366	84	597	110	850
17	807	51	160	85	691	311/40 //	1916
18	1,215	52	1,969	86	283		
19	639	53	859	87	230		
20	1,491	54	453	88	762		
21	-3200	55		89	628		
22	607	56	450	90			
23	136	57	880	91	1,005		
24	1,016	58	756	92	108		
25	796	59	1,171	93	408	3	
26	1,979	60	1,835	94	1,277		
27	733	61	94	95	285		
28	534	62	1,099	96	378		
29	1,936	63	419	97	761		
30	963	64	869	98	712		
31	503	65	168	99	450		
32	544	66	1,144	100	565		
33	346	67	1,477	101	1,676		
34	1,173	68	1,215	102	387	5	

1,173 Energy Efficiency Jobs in America Michigan







E4TheFuture is dedicated to bringing clean, efficient energy home for every American and promotes energy solutions to advance climate protection and economic fairness. Visit <a href="https://www.E4TheFuture.org">www.E4TheFuture.org</a>





E2 is a national, nonpartisan group of business leaders, investors and others who advocate for smart policies that are good for the environment and good for the economy. Visit <a href="https://www.e2.org">www.e2.org</a>

BW Research Partnership is a full-service, economic and workforce research consulting firm with offices in Carlsbad, California and Wrentham, Massachusetts. It is the nation's leading provider of accurate, comprehensive energy and clean energy research studies. Visit <a href="https://www.bwrsearch.com">www.bwrsearch.com</a>

Data Source: Unless otherwise stated, all data are from the 2018 U.S. Energy and Employment Report, May 2018, by NASEO and EFI (see pages 15-17 for methodology details). This methodology – adopted by the U.S. Dept. of Energy for its 2017 U.S. Energy and Employment Report, approved by the Office of Management and Budget and grounded on data collected by the Bureau of Labor Statistics – provides the broadly accepted best accounting of all U.S. energy workers.

Energy Efficiency Jobs in America Michigan

### Faces of EE & Partner Resources

It stimulates [our] local, regional & national economy.

Derrick Blue, Coastal Bay Properties, Plant City, FL

America's
Job-creation
powerhouse









## What we do!

- Content
- Social Media
- Website\*
- Partners network
- Advocacy and calls to action

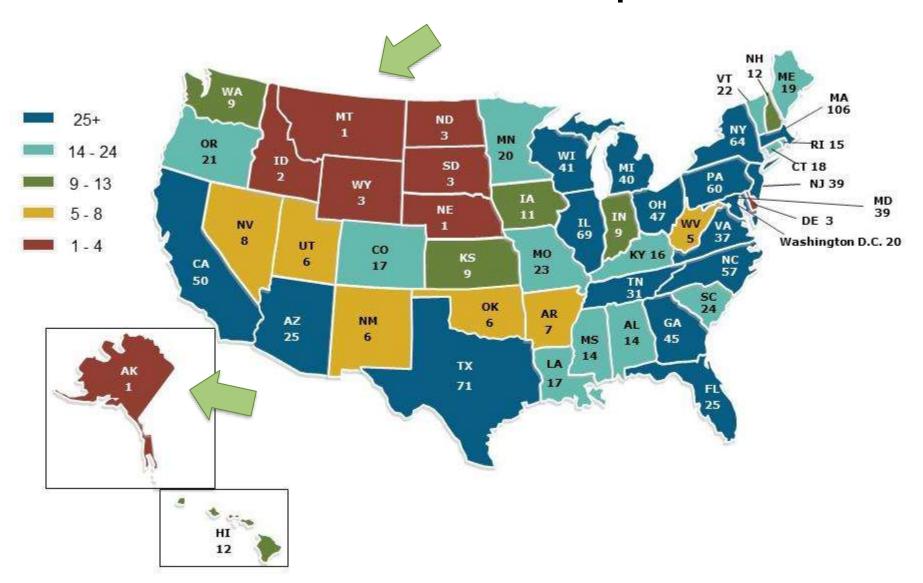
"Thank you for providing the means by which our voices and faces can be heard and seen."

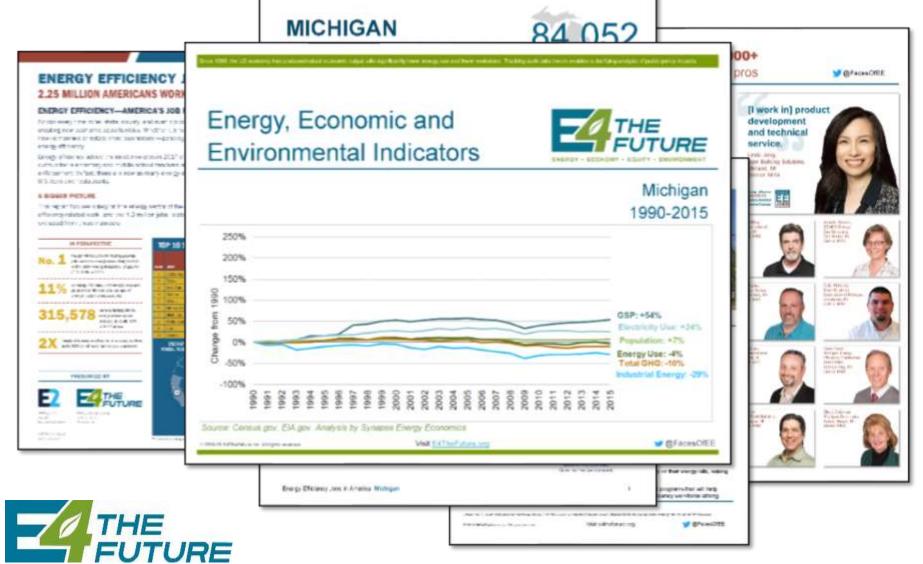
Ken Vance,
 Housing Services Coordinator,
 Central Virginia Alliance for
 Community Living

\*www.E4TheFuture.org/Faces-of-EE



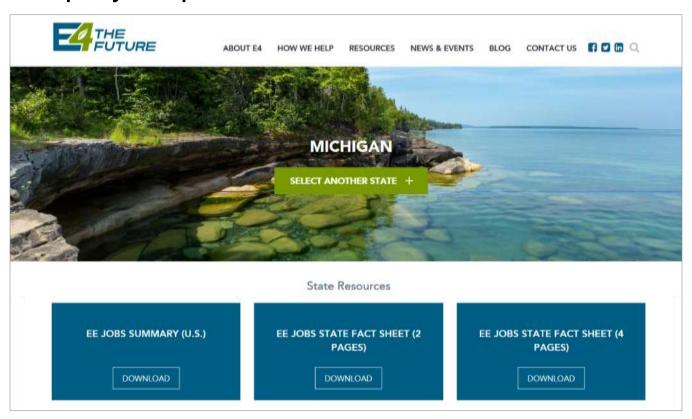
# Face of EE Participants





## State Resources

Step-by-step instructions at end of PowerPoint





# There will be a 2019 *EE Jobs in America* report!

Your questions and feedback are most welcome for continuous improvement.



## Questions?



Pat Stanton
Director of Policy
(508) 740-2836
pstanton@e4thefuture.org

- Energy Efficiency Jobs in America: <a href="http://bit.ly/2NhMit">http://bit.ly/2NhMit</a>
- Faces of EE: www.E4TheFuture.org/Faces-of-EE
- #EEDay2018: <a href="http://energyefficiencyday.org">http://energyefficiencyday.org</a>
- Access Resources: <a href="http://bit.ly/2QN5IoH">http://bit.ly/2QN5IoH</a>

